### **West Texas A&M University Advising Services Degree Checklist** 2021-2022

(For assistance completing this form, contact Advising Services at 806-651-5300)

NAME:	WT ID:	DATE:

### **Spanish**

# Department of English, Philosophy and Modern

Languages – Classroom Center, Room 324 65	51-24	55
CORE CURRICULUM COURSES: 42 HOURS ◆	HRS	
Communication (Code 10)		
ENGL 1301 Introduction to Academic Writing and Argumentation	3	
COMM 1315, 1318, or 1321	3	
Mathematics (Code 20)		
MATH 1314*, 1316*, 1324*, 1325*, 1332*/**, 1342*/**,		
1350*/**, 2412*, or 2413* (2412 & 2413: fourth hr. moves to Code 90)	3	
Life and Physical Sciences (Code 30)		
Take two courses from (extra lab hours move to Code 90): ♦ ANSC 1319; BIOL 1406 or 1408, 1407* or 1409*, 1411, 1413; CHEM 1405* or 1411*, 1412*; ENVR 1407*; GEOL 1401 or 1403, 1402, 1404; PHYS 1401*, 1402*, 1411, 1412, 1471, 2425*, 2426*; PSES 1301, 1307	6	
Language, Philosophy and Culture (Code 40)	_	
ANTH 2351, ENGL 2321*, 2326*, 2331*, 2341*, 2343*; HIST 2311, 2323, 2372; MCOM 1307; PHIL 1301, 2374; SPAN 2311*/***, 2312*/***, 2313*/***, SPAN 2315*/***, or 2371 Choose 1	3	
Creative Arts (Code 50)		
ARTS 1301, 1303, 1304; DANC 2303; MUSI 1306, 1307 (for music majors), 1310; or THRE 1310 Choose 1	3	
American History (Code 60)		
HIST 1301, 1302, 2301, 2381, 2382 Choose 2	6	
Government/Political Science (Code 70)		
POSC 2305 and 2306	6	
Social and Behavioral Sciences (Code 80)		
AGBE 2317*; COMM 2377; CRIJ 1301; ECON 2301, 2302;	3	
PSYC 2301; SOCI 1301 Choose 1	3	
Component Area Option (Code 90)		
Take six hours from: ♦		
AGRI 2300; BIOL lab hours (from Code 30); BUSI 1304; CHEM lab hours (from Code 30); CIDM 1105, CIDM 1301 or 1315; CS 1301; ECON 2331; ENGL 1101, 1102, 1302*, 2311*; ENVR lab hour (from Code 30); GEOL lab hours (from Code 30); IDS 1071 (1-3 hours); extra MATH hours (from Code 20); MUSI 1053; PHIL 2303; PHYS lab hours (from Code 30); SES 1120	6	
SPANISH MAJOR REQUIREMENTS: 36-39 HOURS A grade of "C" or better must be earned in all courses required for	r maia	
SPANISH REQUIREMENTS: 36-39 HOURS If SPAN 2311, 2312, 2313, or 2315 is taken to satisfy the University core, only 33 hours of Spanish is required.	i iliajo	
NOTE: Heritage speakers should take (and will be better served by taking) SPAN 2313 and 2315 rather than 2311 and 2312. Both of these courses require instructor consent in order to determine the most appropriate choice.  SPAN 2311* Intermediate Spanish I AND SPAN 2312* Intermediate Spanish II  OR  SPAN 2313* Spanish for Heritage Speakers I AND	3-6	
SPAN 2315* Spanish for Heritage Speakers II		
Select 33 hours of advanced Spanish from the following: SPAN 3301* Advanced Spanish SPAN 3306 Spanish Studies Abroad SPAN 3307* Advanced Conversation SPAN 3308* Expository Writing in Spanish SPAN 3314* Latin American Culture and Civilization SPAN 3315* Spanish Culture and Civilization cont.	33	

#### **Bachelor of Science Degree BS.SPAN (123)**

SPAN 3340* Teaching the Spanish Language SPAN 4320* Advanced Spanish Grammar SPAN 4330* Spanish Phonology SPAN 4355* Spanish American Literature SPAN 4365* Spanish Literature SPAN 4375* Hispanic Writers in the US SPAN 4385* Hispanic Film SPAN 4392* Selected Studies in Spanish SPAN 4395* Mexican Literature and Culture			
BACHELOR OF SCIENCE REQUIREMENTS: 12 HOURS	OF	PTIO	N
Six hours chosen from biology, chemistry, geology, geosciences, mathematics, physics and natural sciences.	6		
Six hours chosen from agricultural business and economics; agriculture; animal science; anthropology; biology; biotechnology; chemistry; civil engineering; communication disorders; communication studies; computer information and decision management; computer science; criminal justice; economics; engineering; engineering technology; English (ENGL 2311, 3305, 4304 and 4305); environmental science, geography; geology; geosciences; history; integrated pest management; mass communications; mathematics; mathematics and physical science; mechanical engineering; nursing; physics; plant, soil and environmental science; political science; psychology; sociology; and sports and exercise sciences.	6		
ELECTIVES: 30-33 HOURS BY ADVISEMENT—SEE NOTE If a student begins with Spanish 1411 and 1412, this will count hours of electives. Native speakers of Spanish or students who 3+ years of high school Spanish are encouraged to begin their requirements at the 2000-level, bypassing SPAN 1411 and 1412	toward have to Spanis	aker	
ELECTIVES (ANY LEVEL) ◆	30-33		
MINIMUM HOURS REQUIRED TO COMPLETE DEGREE	120		

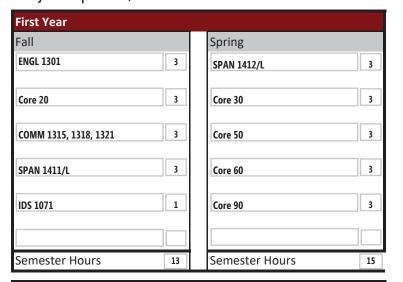
- ◆ The core curriculum must total exactly 42 hours; excess hours must be moved to the major as an elective or a major requirement and stay within the 120-hour requirement or approved total submitted to the Coordinating Board for degree requirements. Some majors specify particular courses to meet core curriculum requirements when options are available.
- \* Indicates prerequisites—see catalog for more information.
  \*\* While MATH 1332, 1342 and 1350 will fulfill core math requirements, they will NOT prepare students for higher-level math courses such as Plane Trigonometry (MATH 1316) or Pre-Calculus (MATH 2412).
  \*\*\* Recommended by department.

NOTE: At least 36 hours of advanced work (3000- or 4000-level courses) for which tuition is paid must be earned at WTAMU. A maximum of six semester hours in religion (RELI) and six semester hours in physical education (PHED) courses can count toward a baccalaureate degree.

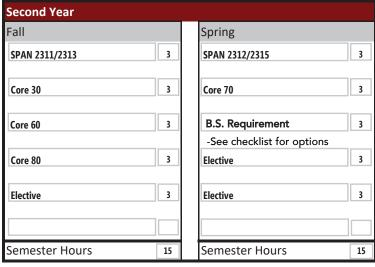
NOTE: This is NOT a degree plan. All undergraduate students must request an official degree plan from their academic dean's office by the time they have completed 30 credit hours.

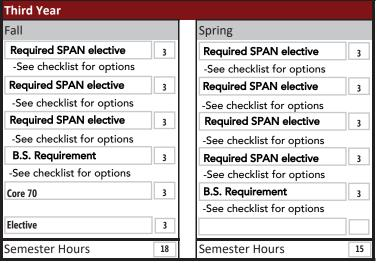
## WTAMU ADVISING SERVICES 2021-2022 Curriculum Guide

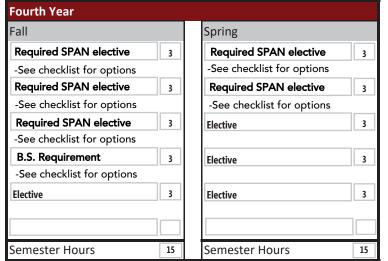
Major: Spanish, BS



Major Code: 123







#### Degree Total Hours 120

DISCLAIMER: This curriculum guide should be used in conjunction with the corresponding degree checklist for general planning purposes only. The degree checklist (later a student's official degree plan) should be referred to as the comprehensive list of all courses required for the degree. An official degree plan is required after completing 30 hours. Students should always seek the advice of their academic adviser before scheduling classes.

Identified Marketable Skills:

Top 3 Local Employers or Industries/Professional Programs/Possible Career Opportunities

erequisites/Importa	nt Sequences/	Other degree I	Notes:		