## **West Texas A&M University Advising Services Degree Checklist** 2021-2022

NAME:	WT ID:	DATE:	
NAME:	WIID:	DAIE:	

## Sports and Exercise Sciences—Exercise Science **Emphasis**

### **Department of Sports and Exercise Sciences** AC 217 651-2370

CORE CURRICULUM COURSES: 42 HOURS ◆	HR				
Communication (Core 10)					
ENGL 1301 Introduction to Academic Writing and Argumentation	3				
COMM 1315, 1318, or 1321	3				
Mathematics (Core 20)					
See University Core Requirements below	(3)				
Life and Physical Sciences (Core 30)	1				
See University Core Requirements below	(6)				
Language, Philosophy and Culture (Core 40)  ANTH 2351, ENGL 2321*, 2326*, 2331*, 2341*, 2343*; HIST 2311, 2323, 2372; MCOM 1307; PHIL 1301, 2374; SPAN 2311*, 2312*/***, 2313*, 2315*, or 2371 Choose 1  Creative Arts (Core 50)	3				
ARTS 1301, 1303, 1304; DANC 2303; MUSI 1306, 1307 (for					
music majors), 1310; or THRE 1310 Choose 1	3				
American History (Core 60)		I			
HIST 1301, 1302, 2301, 2381, 2382 Choose 2	6				
Government/Political Science (Core 70)		1			
POSC 2305 and 2306	6				
Social and Behavioral Sciences (Core 80)					
See University Core Requirements below	(3)				
Component Area Option (Core 90)					
Take 3-4 hours from (not including BIOL 2401L & 2402L): ♦ AGRI 2300; BIOL lab hours (from Core 30); BUSI 1304; CHEM lab hours (from Core 30); CIDM 1105, CIDM 1301 or 1315; CS					
1301; ENGL 1101, 1102, 1302*, 2311*; ENVR lab hour (from					
Core 30); GEOL lab hours (from Core 30); IDS 1071 (1-3 hours); extra MATH hours (from Core 20); MUSI 1053; PHIL 2303;	3-4				
PHYS lab hours (from Core 30); SES 1120 -Three hours if MATH 2412 or 2413 is taken to satisfy Core 20.					
See University Core Requirements below	(2-3)				
SPORTS AND EXERCISE SCIENCES—EXERCISE SCIENCE MAJOR REQUIREMENTS: 79-80 HOURS A grade of "C" or better must be earned in all courses required for major.  UNIVERSITY CORE REQUIREMENTS: 14-15 HOURS •					
UNIVERSITY CORE REQUIREMENTS: 14-15 HOURS +	or majo	r.			
UNIVERSITY CORE REQUIREMENTS: 14-15 HOURS ♦ <u>CORE 20</u> MATH 1314*, 2412*[3], or 2413*[3]	3	r.			
CORE 20		r.			
CORE 20 MATH 1314*, 2412*[3], or 2413*[3] CORE 30	3	r.			
CORE 20 MATH 1314*, 2412*[3], or 2413*[3]  CORE 30 BIOL 2401*[3] Human Anatomy & Physiology I  CORE 30 BIOL 2402*[3] Human Anatomy & Physiology II  CORE 80 PSYC 2301 General Psychology	3	r.			
CORE 20 MATH 1314*, 2412*[3], or 2413*[3]  CORE 30 BIOL 2401*[3] Human Anatomy & Physiology I  CORE 30 BIOL 2402*[3] Human Anatomy & Physiology II  CORE 80 PSYC 2301 General Psychology  CORE 90 BIOL 2401L[1] and 2402L[1]	3 3	or.			
CORE 20 MATH 1314*, 2412*[3], or 2413*[3]  CORE 30 BIOL 2401*[3] Human Anatomy & Physiology I  CORE 30 BIOL 2402*[3] Human Anatomy & Physiology II  CORE 80 PSYC 2301 General Psychology  CORE 90 BIOL 2401L[1] and 2402L[1]  MATH 2412[1] or 2413[1] – if taken to satisfy Core 20	3 3 3 3 2 0-1	r.			
CORE 20 MATH 1314*, 2412*[3], or 2413*[3]  CORE 30 BIOL 2401*[3] Human Anatomy & Physiology I  CORE 30 BIOL 2402*[3] Human Anatomy & Physiology II  CORE 80 PSYC 2301 General Psychology  CORE 90 BIOL 2401L[1] and 2402L[1]	3 3 3 3 2 0-1				
CORE 20 MATH 1314*, 2412*[3], or 2413*[3]  CORE 30 BIOL 2401*[3] Human Anatomy & Physiology I  CORE 30 BIOL 2402*[3] Human Anatomy & Physiology II  CORE 80 PSYC 2301 General Psychology  CORE 90 BIOL 2401L[1] and 2402L[1]  MATH 2412[1] or 2413[1] – if taken to satisfy Core 20	3 3 3 3 2 0-1	r.			
CORE 20 MATH 1314*, 2412*[3], or 2413*[3]  CORE 30 BIOL 2401*[3] Human Anatomy & Physiology I  CORE 30 BIOL 2402*[3] Human Anatomy & Physiology II  CORE 80 PSYC 2301 General Psychology  CORE 90 BIOL 2401L[1] and 2402L[1]  MATH 2412[1] or 2413[1] – if taken to satisfy Core 20  EXERCISE SCIENCE MAJOR REQUIREMENTS: 43-48 HO  ATTR 3308* Therapeutic Exercise OR	3 3 3 3 2 0-1 URS				
CORE 20 MATH 1314*, 2412*[3], or 2413*[3]  CORE 30 BIOL 2401*[3] Human Anatomy & Physiology I  CORE 30 BIOL 2402*[3] Human Anatomy & Physiology II  CORE 80 PSYC 2301 General Psychology  CORE 90 BIOL 2401L[1] and 2402L[1]  MATH 2412[1] or 2413[1] – if taken to satisfy Core 20  EXERCISE SCIENCE MAJOR REQUIREMENTS: 43-48 HO  ATTR 3308* Therapeutic Exercise OR  ATTR 3309* Therapeutic Modalities	3 3 3 2 0-1 URS				

## **Bachelor of Science Degree BS.SES.EXER (117)**

SES 3314 Introduction to Statistics in Sports and Exercise Sciences		
SES 3340 Sport Nutrition		
SES 3341* Exercise Physiology	3	
SES 3356* Theory and Practice of Strength Training and Conditioning	3	
SES 4098* Internship	1-6	
SES 4302 Motor Learning and Skill Acquisition	3	
SES 4327 Exercise Psychology <b>OR</b> SES 4328* Psychology of Injury	3	
SES 4330* Administrative Concepts in Sports and Exercise Science	3	
SES 4340* Clinical Exercise Physiology		
SES 4341* Sport Biomechanics		
SES 4343* Research Methodology		
BACHELOR OF SCIENCE REQUIREMENTS: 6 HOURS	ОРТ	ION***
Six hours chosen from biology, chemistry, geology, geosciences, mathematics, physics and natural sciences.	6	
ELECTIVES: 24-29 HOURS BY ADVISEMENT		
ELECTIVES (ANY LEVEL) ◆		
	24-29	
MINIMUM HOURS REQUIRED TO COMPLETE DEGREE	120	

<sup>◆</sup> The core curriculum must total exactly 42 hours; excess hours must be moved to the major as an elective or a major requirement and stay within the 120-hour requirement or approved total submitted to the Coordinating Board for degree requirements. Some majors specify particular courses to meet core curriculum requirements when options are available.

NOTE: At least 36 hours of advanced work (3000- or 4000-level courses) for which tuition is paid must be earned at WTAMU. A maximum of six semester hours in religion (RELI) and six semester hours in physical education (PHED) courses can count toward a baccalaureate degree.

NOTE: This is NOT a degree plan. All undergraduate students must request an official degree plan from their academic dean's office by the time they have completed 30 credit hours. Students who have questions about their degree plan should contact the office of the dean of the College of Nursing and Health Sciences, which is located in Old Main, Room 402 (phone 806-651-3500).

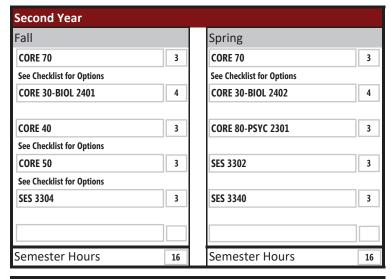
<sup>\*</sup> Indicates prerequisites—see catalog for more information.

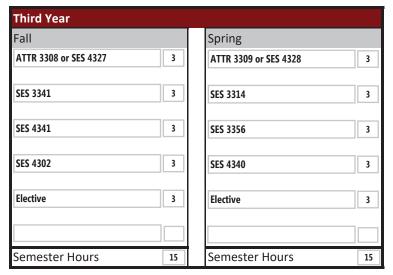
<sup>\*\*</sup> Or an equivalent course (second year, second semester) in a foreign language.
\*\*\* B.S. option with BIOL 1406 and 1407 is recommended.

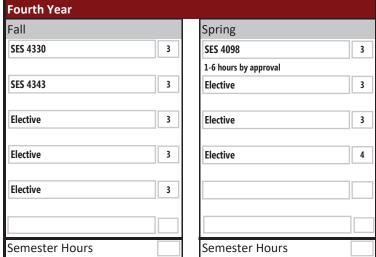
## WTAMU ADVISING SERVICES 2020-2021 Curriculum Guide

Major: BS.SES.EXER Major Code: 117

First Year			
Fall		Spring	
CORE 10-ENGL 1301 3		CORE 10- COMM	3
		See Checklist for Options	
CORE 20-MATH 3		CORE 90	3
MATH 1314, 2412, or 2413		See Checklist for Options	
BS Requirement 4		BS Requirements	4
SCIENCE/MATH		SCIENCE/MATH	
CORE 60		CORE 60	3
See Checklists for Options		See Checklist for Options	
CORE 90-SES 1120 1		SES 1301	3
Semester Hours 14		Semester Hours	16







#### **Degree Total Hours 120**

DISCLAIMER: This curriculum guide should be used in conjunction with the corresponding degree checklist for general planning purposes only. The degree checklist (later a student's official degree plan) should be referred to as the comprehensive list of all courses required for the degree. An official degree plan is required after completing 30 hours. Students should always seek the advice of their academic adviser before scheduling classes.

#### **Identified Marketable Skills:**

- Oral/Written Communications
- ■Career Management
- ■Teamwork/Collaboration
- Professionalism/Work Ethic

# Top 3 Local Employers or Industries/Professional Programs/Possible Career Opportunities

■Fitness, Wellness, and Sport Performance Centers■
Preparation for education in allied health fields■
Opportunities for graduate education in exercise physiology, biomechanics, or human performance

## **Prerequisites/Important Sequences/Other degree Notes:**

#### **Prerequisites/Important Sequences/Other degree Notes:**

This degree track prepares the student with the scientific foundation for human performance with content in exercise science, biomechanics, and exercise physiology. Additionally, through appropriate use of electives, degree prepares one for further education in allied health and advanced exercise science fields. **Important Sequencing**: BIOL 2401 is the requisite for SES 3302; SES 3302 is the requisite for SES 3356 and SES 4341; BIOL 2402 is the requires for SES 3341; SES 3341 is the requisite for SES 4340. Fall only courses: ATTR 3308, SES 4343; Spring only courses: ATTR 3309, SES 3314, SES 4340