A. General Information

Respondent Information (Not for Publication) A0

reference on your institution's Web site?

Name:	Brooke DePue
Title:	Associate Director of IR
Office:	Institutional Effectiveness
Mailing Address:	WTAMU Box 60237
City/State/Zip/Country:	Canyon, Texas 79016
Phone:	817.651.3451
Fax:	
E-mail Address:	bdepue@wtamu.edu
Are your responses to the CDS posted for X	Yes
reference on your institution's Web site?	No

If yes, please provide the URL of the corresponding Web page: https://www.wtamu.edu/academics/institutional-research/ir-data-resources.html

A0A We invite you to indicate if there are items on the CDS for which you cannot use the requested analytic convention, cannot provide data for the cohort requested, whose methodology is unclear, or about which you have questions or comments in general. This information will not be published but will help the publishers further refine CDS items.

A1	Address Information	
	Name of College/University:	West Texas A&M University
	Mailing Address:	PO Box 60999
	City/State/Zip/Country:	Canyon, Texas 79016
	Street Address (if different):	
	City/State/Zip/Country:	
	Main Phone Number:	
	WWW Home Page Address:	wtamu.edu
	Admissions Phone Number:	806.651.2020
	Admissions Toll-Free Phone Number:	1.800.99.wtamu
	Admissions Office Mailing Address:	PO Box 60999
	City/State/Zip/Country:	Canyon, Texas 79016
	Admissions E-mail Address:	admissions@wtamu.edu
	If there is a separate URL for your school's online	e application, please specify:

If you have a mailing address other than the above to which applications should be sent, please provide:

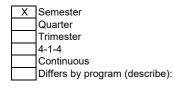
A2 Source of institutional control (Check only one):

Х	Public
	Private (nonprofit)
	Proprietary

A3 Classify your undergraduate institution:

Х	Coeducational college			
	Men's college			
	Women's college			

A4 Academic year calendar:



Other (describe):

A5 Degrees offered by your institution:



A6 Diversity, Equity, and Inclusion

If you have a diversity, equity, and inclusion office or department, please provide the URL of the corresponding Web page:

B. ENROLLMENT AND PERSISTENCE

B1 Institutional Enrollment - Men and Women

Provide numbers of students for each of the following categories as of the institution's official fall reporting date or as of October 15, 2024.

• Note: Report students formerly designated as "first professional" in the graduate cells.

· For information on reporting study abroad students please see: https://nces.ed.gov/ipeds/pdf/Reporting_Study_Abroad_Students.pdf

- If your institution collects and reports non-binary gender data, please use the "Another Gender" category.
- In cases where gender information is not provided, please distribute across the two-binary categories.

• Dual Enrollment: If your institution enrolls high school students in college courses for credit either within a dual enrollment program or outside of a dual enrollment program, you may report the unduplicated count as part of the full- or part-time "All other undergraduates" section

Undergraduate Students: Full-Time	Men	Women	Another Gender	Unknown
Degree-seeking, first-time first-year				
students	482	686	0	0
Other first-year, degree-seeking	0	0	0	0
All other degree-seeking	1,748	2,466	0	0
Total degree-seeking	2,230	3,152	0	0
All other undergraduates enrolled in credit	0	0	0	0
Total undergraduate Full-Time Students	2,230	3,152	0	0
·				
Undergraduate Studente: Part Time	Mon	Womon	Anothor Condor	Unknown

Undergraduate Students: Part-Time	Men	women	Another Gender	Unknown
Degree-seeking, first-time first-year				
students	13	17	0	0
Other first-year, degree-seeking	0	0	0	0
All other degree-seeking	690	819	0	0
Total degree-seeking	703	836	0	0
All other undergraduates enrolled in credit	4	5	0	0
Total undergraduate Part-Time Students	707	841	0	0

Undergraduate Students: All	Men	Women	Another Gender	Unknown
Total undergraduate Students	2937	3,993	0	0
Graduate Students: Full-Time				
Degree-seeking, first-time	90	177	0	0
All other degree-seeking	150	300	0	0
All other graduates enrolled in credit	0	0	0	0
Total graduate Full-Time Students	240	477	0	0

Graduate Students: Part-Time				
Degree-seeking, first-time	97	182	0	0
All other degree-seeking	473	653	0	0
All other graduates enrolled in credit	0	0	0	0
Total graduate Part-Time Students	570	835	0	0

Graduate Students: All	Men	Women	Another Gender	Unknown
Total Graduate Students	810	1,312	0	0
All Studente: Total	Mon	Womon	Another Conder	Unknown

All Students: Total	Men	women	Another Gender	Unknow
Total all students	2,470	3,629	0	
Total all undergraduates	6 930			

GRAND TOTAL ALL STUDENTS	9,052
Total all graduate	2122
Total all undergraduates	6,930

B2 Enrollment by Racial/Ethnic Category.

Provide numbers of undergraduate students for each of the following categories as of the institution's official fall reporting date or as of October 15, 2024.

- · Include international students only in the category "Nonresidents."
- · Complete the "Total Undergraduates" column only if you cannot provide data for the first two columns.
- Report as your institution reports to IPEDS: persons who are Hispanic should be reported only on the
- Hispanic line, not under any race, and persons who are non-Hispanic multi-racial should be reported only under "Two or more races."
- New guidance from IPEDS for reporting aggregate data:

Racial/ethnic designations are requested only for United States citizens, residents, and other eligible non-citizens. Eligible non-citizens include all students who completed high school or a GED equivalency within the United States (including DACA and undocumented students) and who were not on an F-1 non-immigrant student visa at the time of high school graduation.

More information about other eligible (for financial aid purposes) non-citizens is available at https://studentaid.gov/understandaid/eligibility/requirements/non-us-citizens.

Nonresident - A person who is not a citizen or national of the United States and who is in this country on a student visa or temporary basis and does not have the right to remain indefinitely. Do not include DACA, undocumented, or other eligible noncitizens in this category.

NOTE - Nonresidents are to be reported separately, in the boxes provided, rather than included in any of the seven racial/ethnic categories or in race/ethnicity unknown.

Dual Enrollment: If your institution enrolls high school students in college courses for credit either within a dual enrollment program or outside of a dual enrollment program, you may report the unduplicated count as part of the non-degree-seeking students included in the "Total Undergraduates (both degree & non-degree-seeking)" section.

	Degree-Seeking First-Time First Year	Degree-Seeking Undergraduates (include first-time first- year)	Total Undergraduates (both degree & non- degree-seeking)
Nonresidents	14	106	106
Hispanic/Latino	386	2,437	2,439
Black or African American, non-Hispanic	59	272	273
White, non-Hispanic	629	3,494	3,497
American Indian or Alaska Native, non-Hispanic	10	41	41
Asian, non-Hispanic	19	132	133
Native Hawaiian or other Pacific Islander, non-Hispanic	0	5	5
Two or more races, non-Hispanic	22	147	147
Race and/or ethnicity unknown	59	287	289
TOTAL	1,198	6,921	6,930

Persistence

B3 Number of degrees awarded by your institution from July 1, 2023, to June 30, 2024.

Certificate/diploma	
Associate degrees	
Bachelor's degrees	1626
Postbachelor's certificates	
Master's degrees	685
Post-Master's certificates	39
Doctoral degrees – research/scholarship	17
Doctoral degrees – professional practice	
Doctoral degrees – other	

B4-B21: Graduation Rates

The items in this section correspond to data elements collected by the IPEDS Web-based Data Collection System's Graduation Rate Survey (GRS).

For complete instructions and definitions of data elements, see the IPEDS GRS Forms and Instructions for the 2024-2025 Survey. https://nces.ed.gov/ipeds/use-the-data/survey-components/9/graduation-rates

In the following section for bachelor's or equivalent programs, please disaggregate the Fall 2017 and Fall 2018 cohorts (formerly CDS B4-B11) into fo • Students who received a Federal Pell Grant*

- · Recipients of a subsidized Stafford Loan who did not receive a Pell Grant
- Students who did not receive either a Pell Grant or a subsidized Stafford Loan
- Total (all students, regardless of Pell Grant or subsidized loan status)

*Students who received both a Federal Pell Grant and a subsidized Stafford Loan should be reported in the "Recipients of a Federal Pell Grant" column.

For each graduation rate grid below, the numbers in the first three columns for Questions A-G should sum to the cohort total in the fourth column (formerly CDS

For Bachelor's or Equivalent Programs

Please provide data for the Fall 2018 cohort if available. If Fall 2018 cohort data are not available, provide data for the Fall 2017 cohort.

		Recipients of a Federal Pell Grant	Recipients of a Subsidized Stafford Loan who did not receive a Pell Grant	Students who did not receive either a Pell Grant or a subsidized Stafford Loan	Total (sum of 3 columns to the left)
Initial 2018 cohort of bachelor's (or equiva undergraduate stude	alent) degree-seeking	468	292	410	1170
persist and did not g reasons: • Deceased • Permanently Disabled • Armed Forces	of the Federal Government	0	0	0	0
Final 2018 cohort, at exclusions	fter adjusting for allowable	468	292	410	1170
	whort, how many completed vears or less (by Aug. 31,	125	109	153	387
the program in more	hort, how many completed than four years but in five uug. 31, 2022 and by Aug.	58	47	52	157
the program in more	whort, how many completed than five years but in six aug. 31, 2023 and by Aug.	18	12	19	49
Total graduating with E, and F)	nin six years (sum of lines D,	201	168	224	593
Six-year graduation divided by C)	rate for 2018 cohort (G	42.95%	57.53%	54.63%	50.68%

Fall 2018 Cohort

		Fall 2017	Conon		
		Recipients of a Federal Pell Grant	Recipients of a Subsidized Stafford Loan who did not receive a Pell Grant	Students who did not receive either a Pell Grant or a subsidized Stafford Loan	Total (sum of 3 columns to the left)
A	Initial 2017 cohort of first-time, full-time, bachelor's (or equivalent) degree-seeking undergraduate students	487	475	266	1228
В	Of the initial 2017 cohort, how many did not persist and did not graduate for the following reasons: • Deceased • Permanently Disabled • Armed Forces • Foreign Aid Service of the Federal Government • Official church missions • Report Total Allowable Exclusions	0	0	0	0
с	Final 2017 cohort, after adjusting for allowable exclusions	487	475	266	1228
D	Of the initial 2017 cohort, how many completed the program in four years or less (by Aug. 31, 2021)	133	181	75	389
E	Of the initial 2017 cohort, how many completed the program in more than four years but in five years or less (after Aug. 31, 2021 and by Aug. 31, 2022)	75	71	18	164
F	Of the initial 2017 cohort, how many completed the program in more than five years but in six years or less (after Aug. 31, 2022 and by Aug. 31, 2023)	30	24	15	69
G	Total graduating within six years (sum of lines D, E, and F)	238	276	108	622
н	Six-year graduation rate for 2016 cohort (G divided by C)	48.87%	58.11%	40.60%	50.65%

Fall 2017 Cohort

For Two-Year Institutions

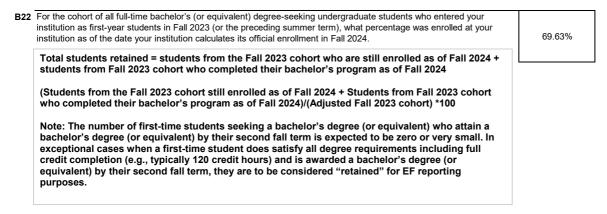
Please provide data for the 2021 cohort if available. If 2021 cohort data are not available, provide data for the 2020 cohort.

		2021 Cohort	2020 Cohort
B12	Initial cohort, total of first-time, full-time degree/certificate-seeking students:		
B13	Of the initial cohort, how many did not persist and did not graduate for the following reasons: • Death • Permanently Disability • Service in the armed forces, • Foreign aid service of the federal government • Official church missions • Report total allowable exclusions		
B14	Final cohort, after adjusting for allowable exclusions:	0	0
B15	Completers of programs of less than two years duration (total):		
B16	Completers of programs of less than two years within 150 percent of normal time:		
B17	Completers of programs of at least two but less than four years (total):		
B18	Completers of programs of at least two but less than four-years within 150 percent of normal time:		
B19	Total transfers-out (within three years) to other institutions:		
B20	Total transfers to two-year institutions:		
B21	Total transfers to four-year institutions:		

B22. Retention Rates

Report for the cohort of all full-time, first-time bachelor's (or equivalent) degree-seeking undergraduate students who entered in Fall 2023 (or the preceding summer term).

- The initial cohort may be adjusted for students who departed for the following reasons:
- * Death
- * Permanent Disability
- * Service in the armed forces
- * Foreign aid service of the federal government
- * Official church missions
- * No other adjustments to the initial cohort should be made.



C. FIRST-TIME, FIRST-YEAR ADMISSION

C1-C2: Applications

C1 First-time, first-year students: Provide the number of degree-seeking, first-time, first-year students who applied, were admitted, and enrolled (full- or part-time) in Fall 2024.

- Include early decision, early action, and students who began studies during summer in this cohort.
- Applicants should include only those students who fulfilled the requirements for consideration for admission (i.e., who completed actionable applications) and who have been notified of one of the following actions: admission, non-admission, placement on waiting list, or application withdrawn (by applicant or institution).
- Since the total may include students who did not provide gender data, the detail need not sum to the total.

If your institution collects and reports non-binary gender data, please use the "Another Gender" category.

 Note that recent high school graduates and other students without prior postsecondary experience will still be considered "first-time students" for fall enrollment reporting purposes even if they enrolled in the summer prior to fall enrollment.

• Provide numbers of students for each of the following categories as of the institution's official fall reporting date or as of October 15, 2024.

First-Time, First-Year Student Applicants	Total
Total first-time, first-year men who applied	3328
Total first-time, first-year women who applied	5210
Total first-time, first-year another gender who applied	0
Total first-time, first-year unknown gender who applied	80

First-Time, First-Year Student Admits	Total
Total first-time, first-year men who were admitted	1979
Total first-time, first-year women who were admitted	3069
Total first-time, first-year another gender who were admitted	0
Total first-time, first-year unknown gender who were admitted	5

First-Time, First-Year Student Enrollees by Status	Total
Total full-time, first-time, first-year men who enrolled	482
Total part-time, first-time, first-year men who enrolled	13
Total full-time, first-time, first-year women who enrolled	686
Total part-time, first-time, first-year women who enrolled	17
Total full-time, first-time, first-year another gender who enrolled	0
Total part-time, first-time, first-year another gender who enrolled	0
Total full-time, first-time, first-year unknown gender who enrolled	0
Total part-time, first-time, first-year unknown gender who enrolled	0

If available, please provide residency breakdowns for total applicants, admits, and enrolled students: Fall 2024 Please report based on known physical address at time of application.

First-Time, First-Year Student Applicants	Total	In-State	Out-of-State	International	Unknown
Total first-time, first-year who applied	8618	4745	583	8	3194
Total first-time, first-year who were admitted	5053	3783	529	7	706
Total first-time, first-year who enrolled	1198	1040	147	11	0

C2 First-time, first-year wait-listed students

Students who met admission requirements but whose final admission was contingent on space availability

Yes

Do you have a policy of placing students on a waiting list?


No X

If yes, please answer the questions below for Fall 2024 admissions:

WAITING LIST	TOTAL
Number of qualified applicants offered a place on waiting list:	
Number accepting a place on the waiting list:	
Number of wait-listed students admitted:	

	ls vou	r waiting	list ra	inked?
--	--------	-----------	---------	--------

If yes, do you release that information to students? Do you release that information to school counselors?



C3-C5: Admission Requirements

C3 High school completion requirement

Check the appropriate box to identify your high school completion requirement for degree-seeking entering students:

X High school diploma is required and GED is accepted

High school diploma is required and GED is not accepted

High school diploma or equivalent is not required

C4 Does your institution require or recommend a general college-preparatory program for degreeseeking students?

	Require
Х	Recommend
	Neither require nor recommend

C5 Distribution of high school units required and/or recommended. Specify the distribution of academic

high school course units required and/or recommended of all or most degree-seeking students using Carnegie units (one unit equals one year of study or its equivalent). If you use a different system for calculating units, please convert.

Distribution of high school units	Required	Recommended
Total academic units	25	
English	4	
Mathematics	4	
Science	4	
Of these, units that must be		
lab		
Foreign language	2	
Social studies	3.5	
History		
Academic electives	6	
Computer Science	1	
Visual/Performing Arts		
Other (specify)	1.5	

C6-C7: Basis for Selection

C6 Do you have an open admission policy, under which virtually all secondary school graduates or students with GED equivalency diplomas are admitted without regard to academic record, test scores, or other qualifications? If so, check which applies:

Open admission policy as described above for all students

selective admission for out-of-state students	
selective admission to some programs	
other (explain):	

C7 Relative importance of each of the following academic and nonacademic factors in your first-time, first-year, degree-seeking general (not including programs with specific criteria) admissions decisions

decisions.			1	1
Academic	Very Important	Important	Considered	Not Considered
Rigor of secondary school record		Х		
Class rank	Х			
Academic GPA	Х			
Standardized test scores		Х		
Application Essay				Х
Recommendation(s)			Х	
Nonacademic	Very Important	Important	Considered	Not Considered
Interview				Х
Extracurricular activities				Х
Talent/ability				Х
Character/personal qualities				Х
First generation				Х
Alumni/ae relation				Х
Geographical residence				Х
State residency				Х
Religious affiliation/commitment				Х
Volunteer work				Х
Work experience				Х
Level of applicant's interest				Х

Please provide additional information if the importance of any specific academic or nonacademic factors differ by academic program.

C8: SAT and ACT Policies Entrance exams

Does your institution make use of SAT or ACT scores in **admission** decisions for first-time, first-year, degree-seeking applicants?

Yes	No
х	

C8A If yes, place check marks in the appropriate boxes below to reflect your institution's policies for use in admission for students applying for Fall 2026.

Admission	Required to be considered for admission	Required for some	Recommended	Not required for admission, but considered if submitted	Not considered for admission, even if submitted
SAT or ACT				Х	
ACT Only				Х	
SAT Only				Х	

C8B Has been removed from the CDS.

C8C Has been removed from the CDS.

C8D In addition, does your institution use applicants' test scores for academic advising?



C8E Latest date by which SAT or ACT scores must be received for fall-term admission

8.15.2024

C8F If necessary, use this space to clarify your test policies (e.g., if tests are recommended for some students, or if tests are not required of some students due to differences by academic program, student academic background, or if other examinations may be considered in lieu of the SAT and ACT):

C8G Please indicate which tests your institution uses for placement (e.g., state tests):

Х	SAT
	ACT
Х	AP
Х	CLEP
	Institutional Exam
Х	State Exam (specify):

TSI

C9-C12: First-time, first-year Profile

Provide information for ALL enrolled, degree-seeking, full-time and part-time, first-time, first-year students enrolled in Fall 2024, including students who began studies during summer, international students/nonresidents, and students admitted under special arrangements.

C9 Percent and number of first-time, first-year students enrolled in Fall 2024 who submitted national standardized (SAT/ACT) test scores.

- Include information for ALL enrolled, degree-seeking, first-time, first-year students who submitted test scores.
- Do not include partial test scores (e.g., mathematics scores but not critical reading for a category of students) or combine other standardized test results (such as TOEFL) in this item.
- Do not convert SAT scores to ACT scores and vice versa.
- If a student submitted multiple sets of scores for a single test, report this information according to how you use the data. For example:
- If you consider the highest scores from either submission, use the highest combination of scores (e.g., verbal from one submission, math from the other).
- If you average the scores, use the average to report the scores.

	Percent	Number
Submitting SAT Scores	48%	572
Submitting ACT Scores	32%	382

For each assessment listed below, report the score that represents the 25th percentile (the score that 25 percent of the first-time, first-year population scored at or below) and the 75th percentile score (the score that 25 percent scored at or above).

Assessment	25th Percentile	50th Percentile	75th Percentile
SAT Composite	950	1060	1150
SAT Evidence-Based Reading	480	530	590
SAT Math	470	520	580
ACT Composite	18	20	23
ACT Math	17	20	23
ACT English	16	19	23
ACT Writing			
ACT Science			
ACT Reading			

Percent of first-time, first-year students with scores in each range:

Score Range	SAT Evidence-	SAT Math
700-800	2.60%	1.20%
600-699	18.90%	17.50%
500-599	47.10%	47.70%
400-499	27.30%	25.80%
300-399	3.50%	7.80%
200-299	0.50%	0.00%
Totals should = 100%	99.90%	100.00%

Score Range	SAT Composite
1400-1600	1.20%
1200-1399	16.50%
1000-1199	47.70%
800-999	27.30%
600-799	6.10%
400-599	1.20%
Totals should = 100%	100.00%

Score Range	ACT Composite	ACT English	ACT Math	ACT Reading	ACT Science
30-36	2.40%	5.20%	1.30%		
24-29	20.70%	14.90%	20.90%		
18-23	53.80%	41.90%	46.10%		
12-17	22.30%	33.50%	31.20%		
6-11	0.80%	4.50%	0.50%		
Below 6	0.00%	0.00%	0.00%		
Totals should = 100%	100.00%	100.00%	100.00%	0.00%	0.00%

C10 Percent of all degree-seeking, first-time, first-year students who had high school class rank within each of the following ranges (report information for those students from whom you collected high school rank information)

Assessment	Percent	
Percent in top tenth of high school graduating class	18%	
Percent in top quarter of high school graduating class	43%	
Percent in top half of high school graduating class		Top half +
Percent in bottom half of high school graduating class	26%	bottom half = 100%
Percent in bottom quarter of high school graduating class	7%	
Percent of total first-time, first-year students who submitted high school		
class rank:	86.67%	

C11 Percentage of all enrolled, degree-seeking, first-time, first-year students who had high school gradepoint averages within each of the following ranges (using 4.0 scale).

* Report information only for those students from whom you collected high school GPA.

* If you are able to report GPA ranges separately for students that also submitted at least one test score versus those who did not submit a test

0.00

Score Range	Percent (Students who submitted scores)	Percent (Students who did not submit scores)	Percent (All enrolled students)
Percent who had GPA of 4.0			19.70%
Percent who had GPA between 3.75 and 3.99			22.70%
Percent who had GPA between 3.50 and 3.74			22.20%
Percent who had GPA between 3.25 and 3.49			14.80%
Percent who had GPA between 3.00 and 3.24			12.20%
Percent who had GPA between 2.50 and 2.99			7.50%
Percent who had GPA between 2.0 and 2.49			0.80%
Percent who had GPA between 1.0 and 1.99			0.10%
Percent who had GPA below 1.0			0.00%
Totals should = 100%	0.00%	0.00%	100.00%

C12 Average high school GPA of all degree-seeking, first-time, first-year students who submitted GPA:

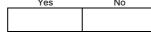
Percent of total first-time, first-year students who submitted high school 0.00% GPA:

C13-C20: Admission Policies

C13 Application Fee

If your institution has waived its application fee for the Fall 2026 admission cycle please select no.

Yes No Does your institution have an application fee? Amount of application fee: Yes No Can it be waived for applicants with financial need? If you have an application fee and an on-line application option, please indicate policy for students who apply on-line: Same fee Free Reduced Yes No Can on-line application fee be waived for applicants with financial need?



C14 Application closing date

	Yes	No
Does your institution have an application closing date?	х	

	Date
Application closing date (fall)	8/1
Priority Date	8/1

	Yes	No
C15 Are first-time, first-year students accepted for terms other than the fall?	Х	
C16 Notification to applicants of admission decision sent (fill in one only))	
On a rolling basis beginning		

Х	By (date):	
	Other:	

1-Sep

C17 Reply policy for admitted applicants (fill in one only)

	Must reply by (date):	 _
Х	No set date	-
	Must reply by May 1st or within	 weeks if notified thereafte
	Other:	 -
	-	 -

Deadline for housing deposit (MMDD): Amount of housing deposit:

Refundable if student does not enroll?

Yes, in full
Yes, in part
No

C18 Deferred admission

	Yes	No
Does your institution allow students to postpone enrollment after admission?	х	
If yes, maximum period of postponement: 1-Sep		

C19 Early admission of high school students

Does your institution allow high school students to enroll as full-time, first-time, first-year students one year or more before high school graduation?

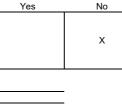
Yes	No
	х

C20 Common Application: Question removed from CDS. (Initiated during 2006-2007 cycle)

C21-C22: Early Decision and Early Action Plans

C21 Early Decision

Yes Does your institution offer an early decision plan (an admission plan that permits students to apply and be notified of an admission decision well in advance of the regular notification date and that asks students to commit to attending if accepted) for first-time, first-year applicants for fall enrollment? If "yes," please complete the following: First or only early decision plan closing date First or only early decision plan notification date Other early decision plan closing date Other early decision plan notification date



For the Fall 2024 entering class:

Number of early decision applications received by your institution Number of applicants admitted under early decision plan Please provide significant details about your early decision plan:

C22 Early action

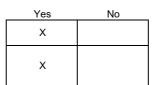
Yes No Do you have a nonbinding early action plan whereby students are notified of an admission decision well in advance of the regular Х notification date but do not have to commit to attending your college? If "yes," please complete the following: Early action closing date Early action notification date Yes No Is your early action plan a "restrictive" plan under which you limit students from applying to other early plans?

D. TRANSFER ADMISSION

D1-D2: Fall Applicants

D1 Does your institution enroll transfer students? (If no, please skip to Section E) If yes, may transfer students earn advanced standing credit by transferring credits earned from course work

completed at other colleges/universities?



D2 Provide the number of students who applied, were admitted, and enrolled as degree-seeking transfer students in Fall 2024.

If your institution collects and reports non-binary gender data, please use the "Another Gender" category.

Transfer Admission	Applicants	Admitted	Enrolled
Men	661	465	362
Women	1,020	647	488
Another Gender	0	0	0
Unknown	13	0	0
Total	1,694	1,112	850

D3-D11: Application for Admission

D3 Indicate terms for which transfers may enroll:

Х	Fall
Х	Winter
Х	Spring
Х	Summer

of measure?

D4 Must a transfer applicant have a minimum number of credits completed or else must apply as an entering first-year student?If yes, what is the minimum number of credits and the unit



D5 Indicate all items required of transfer students to apply for admission:

Requirements	Required of All	Recommended of All	Recommended of Some	Required of Some	Not Required
High school transcript			Х		
College transcript(s)	X				
Essay or personal					Х
Interview					Х
Standardized test scores			Х		
Statement of good standing from prior		х			

- **D6** If a minimum high school grade point average is required of transfer applicants, specify (on a 4.0 scale):
- **D7** If a minimum college grade point average is required of transfer applicants, specify (on a 4.0 scale):

2

- **D8** List any other application requirements specific to transfer applicants:
- **D9** List application priority, closing, notification, and candidate reply dates for transfer students. If applications are reviewed on a continuous or rolling basis, place a check mark in the "Rolling admission" column.

D9	Term	Priority Date	Closing Date	Notification Date	Reply Date	Admission
D9	Fall					Х
D9	Winter					Х
D9	Spring					Х
D9	Summer					Х

		Yes	No
D10	Does an open admission policy, if reported, apply to transfer students?		х

D11 Describe additional requirements for transfer admission, if applicable:

D12	D12-D17: Transfer Credit Policies Report the lowest grade earned for any course that may be transferred for credit:		
		Number	Unit Type
D13	Maximum number of credits or courses that may be transferred from a two-year institution:	84	credits
		Number	Unit Type
D14	Maximum number of credits or courses that may be transferred from a four-year institution:	84	credits
D15	Minimum number of credits that transfers must complete	l	
210	at your institution to earn an associate degree:	30.00	
D16	Minimum number of credits that transfers must complete at your institution to earn a bachelor's degree:	36.00	

D17 Describe other transfer credit policies:

D18-D22: Military Service Transfer Credit Policies

D18 Does your institution accept the following military/veteran transfer credits:

		Yes	No
	American Council on Education (ACE)	Х	
	College Level Examination Program (CLEP)	Х	
	DANTES Subject Standardized Tests (DSST)		Х
		Number	Unit Type
D19	Maximum number of credits or courses that may be transferred based on military education evaluated by the American Council on Education (ACE):	o maximum note	
		Number	Unit Type
D20	Maximum number of credits or courses that may be transferred based on Department of Defense supported prior learning assessments (College Level Examination Program (CLEP) or DANTES Subject Standardized Tests (DSST)):	o maximum note	
		Yes	No
D21	Are the military/veteran credit transfer policies published on your website?	х	
	If yes, please provide the URL where the policy can be loca //www.wtamu.edu/student-support/veterans-services/veteran		emption-benefit

D22 Describe other military/veteran transfer credit policies unique to your institution: DD214, ACE Transcripts, 3 hours of credit

E. ACADEMIC OFFERINGS AND POLICIES

E1 Special study options: Identify those programs available at your institution. Refer to the glossary for definitions.

X	Accelerated program
X	Comprehensive transition and postsecondary program for students with intellectual disabilities
	Cross-registration
Х	Distance learning
Х	Double major
Х	Dual enrollment
	English as a Second Language (ESL)
	Exchange student program (domestic)
	External degree program
Х	Honors Program
Х	Independent study
Х	Internships
Х	Liberal arts/career combination
	Student-designed major
Х	Study abroad
Х	Teacher certification program
Х	Undergraduate Research
	Weekend college
	Other (specify):
•	

E2 Has been removed from the CDS.

E3 Areas in which all or most students are required to complete some course

	work prior to graduation:
Х	Arts/fine arts
	Computer literacy
Х	English (including composition)
	Foreign languages
Х	History
	Physical Education
Х	Humanities
	Intensive writing
Х	Mathematics
	Philosophy
Х	Sciences (biological or physical)
Х	Social science
Х	Other (describe):
-	

F. STUDENT LIFE

F1 Percentages of first-time, first-year degree-seeking students and degree-seeking undergraduates enrolled in Fall 2024 who fit the following categories:

	the following categories.		
	First-time, first- year students	Undergraduates	
Percent who are from out of state (exclude international/nonresidents from the numerator and denominator)	12%	11%	
Percent of men who join fraternities	4%	2%	
Percent of women who join sororities	5%	3%	
Percent who live in college-owned, - operated, or -affiliated housing	76%	28%	
Percent who live off campus or commute	24%	72%	
Percent of students age 25 and older	0%	20%	
Average age of full-time students	18	22	
Average age of all students (full- and part-	18	23	

F2 Activities offered. Identify those



F3 ROTC (program offered in cooperation with Reserve Officers' Training Corps)

Programs	Marine Option (for Naval ROTC)	On Campus	At Cooperating Institution	Name of Cooperating Institution
Army ROTC is offered:				
Naval ROTC is offered:				
Air Force ROTC is offered:				

F4 Housing: Check all types of college-owned, -operated, or -affiliated housing available for undergraduates at your institution.

Х	Coed dorms
Х	Men's dorms
Х	Women's dorms
	Apartments for married students
	Apartments for single students
Х	Special housing for disabled students
	Special housing for international students
Х	Fraternity/sorority housing
	Cooperative housing
	Theme housing
	Wellness housing
Х	Living Learning Communities
	Other housing options (specify):

G. ANNUAL EXPENSES

G0 Please provide the URL of your institution's net price calculator:

Provide 2024-2025 academic year costs of attendance for the following categories that are applicable to your institution.

Check here if your institution's 2025-2026 academic year costs of attendance are not available at this time and provide an approximate date (i.e., month/day) when your institution's final 2025-2026 academic year costs of attendance will be available:

G1 Undergraduate full-time tuition, required fees, food and housing

List the typical tuition, required fees, and food and housing for a full-time undergraduate student for the FULL 2025-2026 academic year. (30 semester hours or 45 quarter hours for institutions that derive annual tuition by multiplying credit hour cost by number of credits).

- A full academic year refers to the period of time generally extending from September to June; usually
 equated to two semesters, two trimesters, three quarters, or the period covered by a four-one-four plan.
- Food and housing is defined as double occupancy and 19 meals per week or the maximum meal plan.
- Required fees include only charges that all full-time students must pay that are **not** included in tuition (e.g., registration, health, or activity fees.)
- Do not include optional fees (e.g., parking, laboratory use).

PRIVATE INSTITUTIONS	First-Year	Undergraduates
Tuition:		
PUBLIC INSTITUTIONS	First-Year	Undergraduates
Tuition: In-district	\$6,672	\$6,672
Tuition: In-state (out-of-district):	\$6,672	\$6,672
Tuition: Out-of-state:	\$8,384	\$8,384
Tuition: Non-resident	\$21,987	\$21,987
FOR ALL INSTITUTIONS	First-Year	Undergraduates
Required Fees:	\$2,992	\$2,992
Food and housing (on-campus):	\$15,802	\$15,802
Housing Only (on-campus):	\$11,550	\$11,550
Food Only (on-campus meal plan):	\$4,252	\$4,252

Comprehensive tuition and food and housing fee (if your college cannot provide separate tuition and food and housing fees):

Other:

- G2
 Number of credits per term a student can take for the stated full-time tuition.
 Minimum
 Maximum

 G3
 Do tuition and fees vary by year of study (e.g., sophomore,
 Yes
 No
- junior, senior)?
- **G4** Do tuition and fees vary by undergraduate instructional program?

If yes, what percentage of full-time undergraduates pay more than the tuition and fees reported in G1?

Yes	No
	Х
Х	

G5 Provide the estimated expenses for a typical full-time undergraduate student:

	Residents	Commuters	Commuters
Books and supplies:	\$1,600	1,600.00,	\$1,600
Housing only:	Not Applicable	Not Applicable	
Food only:	Not Applicable		
Food and housing total*	Not Applicable	Not Applicable	
Transportation:	\$2,894	\$2,894	\$2,894
Other expenses:	\$2,004	\$2,004	\$2,004

* If your college cannot provide separate food and housing figures for commuters not living at home

G6 Undergraduate per-credit-hour charges (tuition only):

PRIVATE INSTITUTIONS:	
PUBLIC INSTITUTIONS:	
In-district:	
In-state (out-of-district):	
Out-of-state:	
NONRESIDENTS:	

H. FINANCIAL AID

Please refer to the following financial aid definitions when completing Section H.

Awarded aid: The dollar amounts offered to financial aid applicants.

Financial aid applicant: Any applicant who submits any one of the institutionally required financial aid applications/forms, such as the FAFSA.

Indebtedness: Aggregate dollar amount borrowed through any loan program (federal, state, subsidized, unsubsidized, private, etc.; excluding parent loans) while the student was enrolled at an institution. Student loans co-signed by a parent are assumed to be the responsibility of the student and **should** be

Institutional scholarships and grants: Endowed scholarships, annual gifts and tuition funded grants for which the institution determines the recipient.

Financial need: As determined by your institution using the federal methodology and/or your institution's own standards.

Need-based aid: College-funded or college-administered award from institutional, state, federal, or other sources for which a student must have financial need to qualify. This includes both institutional and non-institutional student aid (grants, jobs, and loans).

Need-based scholarship or grant aid: Scholarships and grants from institutional, state, federal, or other sources for which a student must have financial need to qualify.

Need-based self-help aid: Loans and jobs from institutional, state, federal, or other sources for which a student must demonstrate financial need to qualify.

Non-need-based scholarship or grant aid: Scholarships and grants, gifts, or merit-based aid from institutional, state, federal, or other sources (including unrestricted funds or gifts and endowment income) awarded solely on the basis of academic achievement, merit, or any other non-need-based reason. When reporting questions H1 and H2, non-need-based aid that is used to meet need should be counted as need-based aid.

Note: Suggested order of precedence for counting non-need money as need-based:

- 1. Non-need institutional grants
- 2. Non-need tuition waivers
- 6. Non-need outside grants
 7. Non-need student loans
- 3. Non-need athletic awards
- 8. Non-need parent loans
- 4. Non-need federal grants
- 9. Non-need work
- 5. Non-need state grants

Non-need-based self-help aid: Loans and jobs from institutional, state, or other sources for which a student need not demonstrate financial need to qualify.

Private student loans: A nonfederal loan made by a lender such as a bank, credit union or private lender used to pay for up to the annual cost of education, less any financial aid received.

External scholarships and grants: Scholarships and grants received from outside (private) sources that students bring with them (e.g., Kiwanis, National Merit scholarships). The institution may process paperwork to receive the dollars, but it has no role in determining the recipient or the dollar amount **Work study and employment:** Federal and state work study aid, and any employment packaged by your institution in financial aid awards.

Aid Awarded to Enrolled Undergraduates

H1 Enter total dollar amounts awarded to enrolled full-time and less than full-time degree-seeking undergraduates (using the same cohort reported in CDS Question B1, "total degree-seeking" undergraduates) in the following categories.

• If the data being reported are final figures for the 2023-2024 academic year (see the next item below),

Include aid awarded to international students (i.e., those not qualifying for federal aid).

Aid that is non-need-based but that was used to meet need should be reported in the need-based
aid

• For a suggested order of precedence in assigning categories of aid to cover need, see the entry for "non-need-based scholarship or grant aid" on the last page of the definitions section.

	2024-2025	2023-2024
Indicate the academic year for which data are reported for items H1 , H2 , H2A , and H6 below:		х

Which needs-analysis methodology does your institution use in awarding institutional aid? (Formerly H3)

X Federal methodology (FM) Institutional methodology (IM) Both FM and IM

Scholarships/Grants Federal State all states, not only the state in which your institution is located Institutional: Endowed scholarships, annual gifts and tuition funded grants, awarded by the college, excluding athletic aid and tuition waivers (which are reported below). Scholarships/grants from external sources (e.g. Kiwanis, Nationa Merit) not awarded by the college Total Scholarships/Grants Self-Help Student loans from all sources (excluding parent loans) Federal Work-Study	1		
State all states, not only the state in which your institution is located Institutional: Endowed scholarships, annual gifts and tuition funded grants, awarded by the college, excluding athletic aid and tuition waivers (which are reported below). Scholarships/grants from external sources (e.g. Kiwanis, National Merit) not awarded by the college Total Scholarships/Grants Self-Help Student loans from all sources (excluding parent loans)	1		
Institutional: Endowed scholarships, annual gifts and tuition funded grants, awarded by the college, excluding athletic aid and tuition waivers (which are reported below). Scholarships/grants from external sources (e.g. Kiwanis, Nationa Merit) not awarded by the college Total Scholarships/Grants Self-Help Student loans from all sources (excluding parent loans)	1		
grants, awarded by the college, excluding athletic aid and tuition waivers (which are reported below). Scholarships/grants from external sources (e.g. Kiwanis, Nationa Merit) not awarded by the college Total Scholarships/Grants Self-Help Student loans from all sources (excluding parent loans)			
Merit) not awarded by the college Total Scholarships/Grants Self-Help Student loans from all sources (excluding parent loans)	al		
Self-Help Student loans from all sources (excluding parent loans)	1		
Student loans from all sources (excluding parent loans)		\$0	\$0
Federal Work-Study			
State and other (e.g., institutional) work-study/employment (Note: Excludes Federal Work-Study captured above.)			
Total Self-Help		\$0	\$0
Parent Loans			
Tuition Waivers Note: Reporting is optional. Report tuition waivers in this row if you choose to report them. Do not report tuition waivers elsewhere.			
Athletic Awards			

H2 Number of Enrolled Students Awarded Aid: List the number of degree-seeking full-time and less-thanfull-time undergraduates who applied for and were awarded financial aid from any source.

 Aid that is non-need-based but that was used to meet need should be counted as needbased aid.

Numbers should reflect the cohort awarded the dollars reported in H1.

• In the chart below, students may be counted in more than one row, and full-time first-year students should also be counted as full-time undergraduates.

	Number of Enrolled Students Awarded Aid	First-time Full- time First-year Students	Full-time Undergrad (Incl. First-Year)	Less Than Full-time Undergrad
Α	Number of degree-seeking undergraduate students (CDS Item B1 if reporting on Fall 2024 cohort)	1238	5407	1421
	Number of students in line a who applied for need- based financial aid	1999	4842	918
	Number of students in line b who were determined to have financial need	815	3521	749
	Number of students in line c who were awarded any financial aid	807	3426	683
	Number of students in line d who were awarded any need-based scholarship or grant aid	679	2873	539
	Number of students in line d who were awarded any need-based self-help aid	343	1656	365
	Number of students in line d who were awarded any non-need-based scholarship or grant aid	523	1728	147
н	Number of students in line d whose need was fully met (exclude PLUS loans, unsubsidized loans, and private alternative loans)	48	171	1
I	On average, the percentage of need that was met of students who were awarded any need-based aid. Exclude any aid that was awarded in excess of need as well as any resources that were awarded to replace EFC (<u>PLUS loans, unsubsidized loans, and private alternative loans</u>)	68.0%	58.1%	21.1%
J	The average financial aid package of those in line d . Exclude any resources that were awarded to replace EFC <u>(PLUS loans, unsubsidized loans, and private</u> alternative loans)	\$ 13,044	\$ 11,749	\$ 7,618
κ	Average need-based scholarship and grant award of those in line ${f e}$	\$ 9,631	\$ 8,393	\$ 5,723
	Average need-based self-help award (<u>excluding PLUS</u> loans, unsubsidized loans, and private alternative loans) of those in line f	\$ 3,560	\$ 4,468	\$ 4,536
М	Average need-based loan (<u>excluding PLUS loans,</u> <u>unsubsidized loans, and private alternative loans</u>) of those in line f who were awarded a need-based loan	\$ 3,406	\$ 4,385	\$ 4,472

H2A Number of Enrolled Students Awarded Non-need-based Scholarships and Grants: List the number of degree-seeking full-time and less-than-full-time undergraduates who had no financial need and who were awarded institutional non-need-based scholarship or grant aid.

• Numbers should reflect the cohort awarded the dollars reported in H1.

• In the chart below, students may be counted in more than one row, and full-time first-year students should also be

	Number of Enrolled Students Awarded Non-need- based Scholarships and Grants	First-time Full-time First-year Students	Full-time Undergrad (Incl. First-year.)	Less Than Full-time Undergrad
Ν	Number of students in line a who had no financial need and who were awarded institutional non-need-based scholarship or grant aid (exclude those who were awarded athletic awards and tuition benefits)	346	1045	73
0	Average dollar amount of institutional non-need-based scholarship and grant aid awarded to students in line n	\$ 2,869	\$ 2,954	\$ 1,832
Ρ	Number of students in line a who were awarded an institutional non-need-based athletic scholarship or grant	33	140	4
Q	Average dollar amount of institutional non-need-based athletic scholarships and grants awarded to students in line p	\$ 6,515	\$ 6,611	\$ 7,158

Note: These are the graduates and loan types to include and exclude in order to fill out CDS H4 and H5.

Include:

- 2024 undergraduate class: all students who started at your institution as first-time students and received a bachelor's degree between July 1, 2023 and June 30, 2024.
- Only loans made to students who borrowed while enrolled at your institution.

Co-signed loans.

- Exclude
- Students who transferred in.
- · Money borrowed at other institutions.
- · Parent loans
- Students who did not graduate or who graduated with another degree or certificate (but no bachelor's degree).
- H4 Provide the number of students in the 2024 undergraduate class who started at your institution as first-time students and received a bachelor's degree between July 1, 2023 and June 30, 2024. Exclude students who transferred into your institution.

698

H5. Number and percent of students in class (defined in H4 above) borrowing from federal, non-federal, and any loan sources, and the average (or mean) amount borrowed.

- The "Average per-undergraduate-borrower cumulative principal borrowed," is designed to provide better information about student borrowing from federal and nonfederal (institutional, state, commercial) sources.
- The numbers, percentages, and averages for each row should be based only on the loan source specified for
- the particular row. For example, the federal loans average (row b) should only be the cumulative average

of

	Source/Type of Loan	Number in the class (defined in H4 above) who borrowed from the types of loans specified in the first column	Percent of the class (defined above) who borrowed from the types of loans specified in the first column (nearest 1%)	Average per- undergraduate- borrower cumulative principal borrowed from the types of loans specified in the first column (nearest \$1)
A	Any loan program: Federal Perkins, Federal Stafford Subsidized and Unsubsidized, institutional, state, private loans that your institution is aware of, etc. Include both Federal Direct Student Loans and Federal Family Education Loans.	330	87.39%	\$24,849
в	Federal loan programs: Federal Perkins, Federal Stafford Subsidized and Unsubsidized. Include both Federal Direct Student Loans and Federal Family Education Loans.	318	45.56%	\$22,150
С	Institutional loan programs.	0	0.00%	\$0
D	State loan programs.	2	0.29%	\$16,084
E	Private student loans made by a bank or lender.	50	7.16%	\$22,485

Aid to Undergraduate Degree-seeking Nonresidents

- · Report numbers and dollar amounts for the same academic year checked in item H1
- **H6** Indicate your institution's policy regarding institutional scholarship and grant aid for undergraduate degree-seeking nonresidents:

Х
Х
Х

Institutional need-based scholarship or grant aid is available Institutional non-need-based scholarship or grant aid is available Institutional scholarship or grant aid is not available

If institutional financial aid is available for undergraduate degree-seeking nonresidents, provide the number of undergraduate degree-seeking nonresidents who were awarded need-based or non-need-based aid:

Average dollar amount of institutional financial aid awarded to undergraduate degree-seeking nonresidents:

Total dollar amount of institutional financial aid awarded to undergraduate degreeseeking nonresidents:

H7 Check off all financial aid forms nonresident first-year financial aid applicants must submit:

Institution's own financial aid form	
CSS/Financial Aid PROFILE	
Other (specify):	

Process for First-Year Students

H8 Check off all financial aid forms domestic first-year financial aid applicants must submit:

Х	FAFSA
	Institution's own financial aid form
	CSS PROFILE
	State aid form
	Noncustodial PROFILE
	Business/Farm Supplement
	Other (specify):

H9 Indicate filing dates for first-year students:

Priority date for filing required financial aid forms:

Deadline for filing required financial aid forms:

X No deadline for filing required forms (applications processed on a rolling basis)

H10 Indicate notification dates for first-year students (answer a or b):

a) Students notified on or about (date):

b) Students notified on a rolling basis:YesNoIf yes, starting date:

H11 Indicate reply dates:

Students must reply by (date):		
or within	weeks of notification.	

Types of Aid Available

Please check off all types of aid available to undergraduates at your institution:

H12 Loans

X	Federal Direct Subsidized Loans Federal Direct Unsubsidized Loans
Х	Federal Direct PLUS Loans
	Federal Nursing Loans
Х	State Loans
	College/university loans from institutional funds
	Other (specify):

H13 Need Based Scholarships and Grants

Х	Federal Pell
Х	Federal SEOG
Х	State scholarships/grants
Х	Private scholarships
Х	College/university scholarship or grant aid from institutional funds
	United Negro College Fund
Х	Federal Nursing Scholarship
	Other (specify):

H14 Check off criteria used in awarding institutional aid. Check all that apply.

	Non-Need Based	Need-Based
Academics	Х	Х
Alumni affiliation		
Art	Х	Х
Athletics	Х	
Job skills		
ROTC		
Leadership	Х	
Music/drama	Х	
Religious affiliation		
State/district residency		

H15 If your institution has recently implemented any major financial aid policy, program, or initiative to make your institution more affordable to incoming students such as replacing loans with grants, or waiving costs for families below a certain income level please provide details below:

https://www.wtamu.edu/student-support/scholarships/freshmen.html

I. INSTRUCTIONAL FACULTY AND CLASS SIZE

I-1. Please report the number of instructional faculty members in each category for Fall 2024. Include faculty who are on your institution's payroll on the census date your institution uses for IPEDS/AAUP.

The following definition of full-time instructional faculty is used by the American Association of University Professors (AAUP) in its annual Faculty Compensation Survey (the part time definitions are not used by AAUP). Instructional Faculty is defined as those members of the instructional-research staff whose major regular assignment is instruction, including those with released time for research. Use the chart below to determine inclusions and exclusions:

		-	
		Full-time	Part-time
А	Instructional faculty in preclinical and clinical medicine, faculty who are not paid (e.g., those who donate their services or are in the military), or research-only faculty, post-doctoral fellows, or pre-doctoral fellows	Exclude	Include only if they teach one or more non- clinical credit courses
в	Administrative officers with titles such as dean of students, librarian, registrar, coach, and the like, even though they may devote part of their time to classroom instruction and may have faculty status	Exclude	Include if they teach one or more non- clinical credit courses
C	Other administrators/staff who teach one or more non-clinical credit courses even though they do not have faculty status	Exclude	Include
	Undergraduate or graduate students who assist in the instruction of courses, but have titles such as teaching assistant, teaching fellow, and the like	Exclude	Exclude
Ш	Faculty on sabbatical or leave with pay	Include	Exclude
F	Faculty on leave without pay	Exclude	Exclude
G	Replacement faculty for faculty on sabbatical leave or leave with pay	Exclude	Include

Full-time instructional faculty: faculty employed on a full-time basis for instruction (including those with released time for research)

Part-time instructional faculty: Adjuncts and other instructors being paid solely for part-time classroom instruction. Also includes full-time faculty teaching less than two semesters, three quarters, two trimesters, or two four-month sessions. Employees who are not considered full-time instruction faculty but who teach one or more non-clinical credit courses may be counted as part-time faculty.

Minority faculty: includes faculty who designate themselves as Black, non-Hispanic; American Indian or Alaska Native; Asian, Native Hawaiian or other Pacific Islander, or Hispanic.

Doctorate: includes such degrees as Doctor of Philosophy, Doctor of Education, Doctor of Juridical Science, and Doctor of Public Health in any field such as arts, sciences, education, engineering, business, and public administration. Also includes terminal degrees formerly designated as "first professional," including dentistry (DDS or DMD), medicine (MD), optometry (OD), osteopathic medicine (DO), pharmacy (DPharm or BPharm), podiatric medicine (DPM), veterinary medicine (DVM), chiropractic (DC or DCM), or law (JD).

Terminal master's degree: a master's degree that is considered the highest degree in a field: example, M. Arch (in architecture) and MFA (master of fine arts in art or theater).

I-1.			Full-Time	Part-Time	Total
	Α	Total number of instructional faculty	426	73	499
	В	Total number who are members of minority groups	59	12	71
	С	Total number who are women	207	49	256
	D	Total number who are men	216	23	239
	Е	Total number who are nonresidents (international)	24	0	24
	F	Total number with doctorate, or other terminal degree	273	9	282
	G	Total number whose highest degree is a master's but not a terminal master's	133	39	172
	Н	Total number whose highest degree is a bachelor's	4	2	6
	I	Total number whose highest degree is unknown or other (Note: Items f , g , h , and i must sum up to item a .)	16	23	39
	J	Total number in stand-alone graduate/professional programs in which faculty teach virtually only graduate-level students			0

I-2. Student to Faculty Ratio

Report the Fall 2024 ratio of full-time equivalent students (full-time plus 1/3 part time) to full-time equivalent instructional faculty (full time plus 1/3 part time). In the ratio calculations, exclude both faculty and students in stand-alone graduate or professional programs such as medicine, law, veterinary, dentistry, social work, business, or public health in which faculty teach virtually only graduate level

• Do not count undergraduate or graduate student teaching assistants as faculty.

Fall 2024 Student to Faculty ratio	14	to 1	(based on	7065	students
			and	498	faculty).

I-3. Undergraduate Class Size

In the table below, please use the following definitions to report information about the size of classes and class sections offered in the Fall 2024 term.

Class Sections: A class section is an organized course offered for credit, identified by discipline and number, meeting at a stated time or times in a classroom or similar setting, and not a subsection such as a laboratory or discussion session. Undergraduate class sections are defined as any sections in which at least one degree-seeking undergraduate student is enrolled for credit. Exclude distance learning classes and noncredit classes and individual instruction such as dissertation or thesis research, music instruction, or one-to-one readings. Exclude students in independent study, co-operative programs, internships, foreign language taped tutor sessions, practicums, and all students in one-on-one classes. Each class section should be counted only once and should not be duplicated because of course catalog cross-listings.

Class Subsections: A class subsection includes any subsection of a course, such as laboratory, recitation, and discussion subsections that are supplementary in nature and are scheduled to meet separately from the lecture portion of the course. Undergraduate subsections are defined as any subsections of courses in which degree-seeking undergraduate students enrolled for credit. As above, exclude noncredit classes and individual instruction such as dissertation or thesis research, music instruction, or one-to-one readings. Each class subsection should be counted only once and should not be duplicated because of cross-listings.

Using the above definitions, please report for each of the following class-size intervals the number of class sections and class subsections offered in Fall 2024. For example, a lecture class with 800 students who met at another time in 40 separate labs with 20 students should be counted once in the "100+" column in the class section column and 40 times under the "20-29" column of the class subsections table.

Number of Class Sections with Undergraduates Enrolled

Undergraduate Class Size (provide numbers)

CLASS 404 000 405 400 04 000 0	
SECTIONS 124 208 195 123 61 62 2	775

	2-9	10-19	20-29	30-39	40-49	50-99	100+	Total
CLASS SUB- SECTIONS	26	65	105	16	1	3	0	216

J. Disciplinary areas of DEGREES CONFERRED

J1

Degrees conferred between July 1, 2023 and June 30, 2024 For each of the following discipline areas, provide the percentage of diplomas/certificates, associate, and bachelor's degrees awarded. To determine the percentage, use majors, not headcount (e.g., students with one degree but a double major will be represented twice). Calculate the percentage from your institution's IPEDS Completions by using the sum of 1st and 2nd majors for each CIP code as the numerator and the sum of the Grand Total by 1st Majors and the Grand Total by 2nd major as the denominator. If you prefer, you can compute the percentages using 1st majors only.

Category	Diploma/Certificates	Associate	Bachelor's	CIP 2020 Categories to Include
Agriculture			12.85%	01
Natural resources and conservation			0.49%	03
Architecture			0	04
Area, ethnic, and gender studies			0	05
Communication/journalism			3.01%	09
Communication technologies			0	10
Computer and information sciences			1.04%	11
Personal and culinary services			0%	12
Education			3.81%	13
Engineering			4.24%	14
Engineering technologies			0.74%	15
Foreign languages, literatures, and linguistics			0.06%	16
Family and consumer sciences			0%	19
Law/legal studies			0%	22
English			1%	23
Liberal arts/general studies			10.76%	24
Library science			0%	25
Biological/life sciences			5.65%	26
Mathematics and statistics			0.37%	27
Military science and military technologies			0%	28 & 29
Interdisciplinary studies			5.04%	30
Parks and recreation			4.36%	31
Philosophy and religious studies			0.00%	38
Theology and religious vocations			0%	39
Physical sciences			0.86%	40
Science technologies			0%	41
Psychology			2.27%	42
Homeland Security, law enforcement, firefighting,			3.01%	43
Public administration and social services			1.41%	44
Social sciences			0.74%	45
Construction trades			0%	46
Mechanic and repair technologies			0%	47
Precision production			0%	48
Transportation and materials moving			0%	49
Visual and performing arts			4%	50
Health professions and related programs			13.95%	51
Business/marketing			20.16%	52
History			0.68%	54
Other				
TOTAL (should = 100%)	0.00%	0.00%	100.00%	

Common Data Set Definitions

All definitions related to the financial aid section appear at the end of the Definitions document.

" Items preceded by an asterisk (*) represent definitions agreed to among publishers which do not appear on the CDS document but may be present on individual publishers's

Additional guidance for some terms, particularly those common with the IPEDS survey, may be found here: https://surveys.nces.ed.gov/ipeds/public/glossary

*Academic advisement: Plan under which each student is assigned to a faculty member or a trained adviser, who, through regular meetings, helps the student plan and implement Accelerated program: Completion of a college program of study in fewer than the usual number of years, most often by attending summer sessions and carrying extra courses d Admitted student: Applicant who is offered admission to a degree-granting program at your institution.

*Adult student services: Admission assistance, support, orientation, and other services expressly for adults who have started college for the first time, or who are re-entering aft American Indian or Alaska Native: A person having origins in any of the original peoples of North and South America (including Central America) and maintaining tribal affili Applicant (first-time, first year): An individual who has fulfilled the institution's requirements to be considered for admission (including payment or waiving of the application Application fee: That amount of money that an institution charges for processing a student's application for acceptance. This amount is *not* creditable toward tuition and require Asian: A person having origins in any of the original peoples of the Far East, Southeast Asia, or the Indian subcontinent, including, for example, Cambodia, China, India, Japan, Associate degree: An award that normally requires at least two but less than four years of full-time equivalent college work.

Bachelor's degree: An award (baccalaureate or equivalent degree, as determined by the Secretary of the U.S. Department of Education) that normally requires at least four years Black or African American: A person having origins in any of the black racial groups of Africa.

Board (charges): Assume average cost for 19 meals per week or the maximum meal plan.

Books and supplies (costs): Average cost of books and supplies. Do not include unusual costs for special groups of students (e.g., engineering or art majors), unless they constitu Calendar system: The method by which an institution structures most of its courses for the academic year.

Campus Ministry: Religious student organizations (denominational or nondenominational) devoted to fostering religious life on college campuses. May also refer to Campus Cr

*Career and placement services: A range of services, including (often) the following: coordination of visits of employers to campus; aptitude and vocational testing; interest in Carnegie units: One year of study or the equivalent in a secondary school subject.

Certificate: See Postsecondary award, certificate, or diploma.

Class rank: The relative numerical position of a student in his or her graduating class, calculated by the high school on the basis of grade-point average, whether weighted or unv College-preparatory program: Courses in academic subjects (English, history and social studies, foreign languages, mathematics, science, and the arts) that stress preparation f Common Application: The standard application form distributed by the National Association of Secondary School Principals for a large number of private colleges who are mer *Community service program: Referral center for students wishing to perform volunteer work in the community or participate in volunteer activities coordinated by academic c Commuter: A student who lives off campus in housing that is not owned by, operated by, or affiliated with the college. This category includes students with intellectual disabilities: Programs designed to support postsecondary students with intellectual disabilities: Programs designed to support postsecondary students with intellectual disabilities: Programs designed to support postsecondary students with intellectual disabilities: Programs designed to support postsecondary students with intellectual disabilities: Programs designed to support postsecondary students with intellectual disabilities: Programs designed to support postsecondary students with intellectual disabilities: Programs designed to support postsecondary students with intellectual disabilities: Programs designed to support postsecondary students with intellectual disabilities: Programs designed to support postsecondary students with intellectual disabilities: Programs designed to support postsecondary students with intellectual disabilities: Programs designed to support postsecondary students with intellectual disabilities: Programs designed to support postsecondary students with intellectual disabilities: Programs designed to support postsecondary students with intellectual disabilities: Programs designed to support postsecondary students with intellectual

Continuous basis (for program enrollment): A calendar system classification that is used by institutions that enroll students at any time during the academic year. For example Cooperative education program: A program that provides for alternate class attendance and employment in business, industry, or government.

Cooperative housing: College-owned, -operated, or -affiliated housing in which students share food and housing expenses and participate in household chores to reduce living exclusions related to their education, career, or personal development.

Credit: Recognition of attendance or performance in an instructional activity (course or program) that can be applied by a recipient toward the requirements for a degree, diplom **Credit course:** A course that, if successfully completed, can be applied toward the number of courses required for achieving a degree, diploma, certificate, or other recognized per **Credit hour:** A unit of measure representing an hour (50 minutes) of instruction over a 15-week period in a semester or trimester system or a 10-week period in a quarter system **Cross-registration:** A system whereby students enrolled at one institution may take courses at another institution without having to apply to the second institution.

Deferred admission: The practice of permitting admitted students to postpone enrollment, usually for a period of one academic term or one year.

Degree: An award conferred by a college, university, or other postsecondary education institution as official recognition for the successful completion of a program of studies. Degree-seeking students: Students enrolled in courses for credit who are recognized by the institution as seeking a degree or recognized postsecondary credential. At the underg *Developmental services: Instructional courses designed for students deficient in the general competencies necessary for a regular postsecondary curriculum and educational se Differs by program (calendar system): A calendar system classification that is used by institutions that have occupational/vocational programs of varying length. These schools Diploma: See Postsecondary award, certificate, or diploma.

Distance learning: An option for earning course credit at off-campus locations via cable television, internet, satellite classes, videotapes, correspondence courses, or other means Doctor's degree-research/scholarship: A Ph.D. or other doctor's degree that requires advanced work beyond the master's level, including the preparation and defense of a disse Doctor's degree-professional practice: A doctor's degree that is conferred upon completion of a program providing the knowledge and skills for the recognition, credential, or l Doctor's degree-other: A doctor's degree that does not meet the definition of a doctor's degree - research/scholarship or a doctor's degree - professional practice. Double major: Program in which students may complete two undergraduate programs of study simultaneously.

Dual enrollment: Refers to high school students enrolled in college courses for credit. In accordance with IPEDS, student performance is recorded on a college transcript and pc **Early action plan:** An admission plan that allows students to apply and be notified of an admission decision well in advance of the regular notification dates. If admitted, the can **Early admission:** A policy under which students who have not completed high school are admitted and enroll full time in college, usually after completion of their junior year. **Early decision plan:** A plan that permits students to apply and be notified of an admission decision (and financial aid offer if applicable) well in advance of the regular notification dates.

English as a Second Language (ESL): A course of study designed specifically for students whose native language is not English. Exchange student program-domestic: Any arrangement between a student and a college that permits study for a semester or more at another college in the United States with External degree program: A program of study in which students earn credits toward a degree through independent study, college courses, proficiency examinations, and person Extracurricular activities (as admission factor): Special consideration in the admissions process given for participation in both school and nonschool-related activities of inter First-time student: A student attending any institution for the first time at the level enrolled. Includes students enrolled in the fall term who attended a postsecondary institution First-time student: A student attending any institution for the first time at the undergraduate level. Includes students enrolled in the fall term who attended college fo First-year student: A student who has completed less than the equivalent of 1 full year of undergraduate work; that is, less than 30 semester hours (in a 120-hour degree program Food and housing (charges)—on campus: Assume double occupancy in institutional housing and 19 meals per week (or maximum meal plan).

Full-time student (undergraduate): A student enrolled for 12 or more semester credits, 12 or more quarter credits, or 24 or more clock hours a week each term.

Geographical residence (as admission factor): Special consideration in the admission process given to students from a particular region, state, or country of residence.

Grade-point average (academic high school GPA): The sum of grade points a student has earned in secondary school divided by the number of courses taken. The most comm Graduate student: A student who holds a bachelor's or equivalent, and is taking courses at the post-baccalaureate level.

*Health services: Free or low cost on-campus primary and preventive health care available to students.

High school diploma or recognized equivalent: A document certifying the successful completion of a prescribed secondary school program of studies, or the attainment of sati Hispanic or Latino: A person of Mexican, Puerto Rican, Cuban, South or Central American, or other Spanish culture or origin, regardless of race.

Honors program: Any special program for very able students offering the opportunity for educational enrichment, independent study, acceleration, or some combination of thes Independent study: Academic work chosen or designed by the student with the approval of the department concerned, under an instructor's supervision, and usually undertaken In-state tuition: The tuition charged by institutions to those students who meet the state's or institution's residency requirements. International student: See Nonresident.

International student group: Student groups that facilitate cultural dialogue, support a diverse campus, assist international students in acclimation and creating a social network Internship: Any short-term, supervised work experience usually related to a student's major field, for which the student earns academic credit. The work can be full- or part-time *Learning center: Center offering assistance through tutors, workshops, computer programs, or audiovisual equipment in reading, writing, math, and skills such as taking notes,

*Legal services: Free or low cost legal advice for a range of issues (personal and other).

Liberal arts/career combination: Program in which a student earns undergraduate degrees in two separate fields, one in a liberal arts major and the other in a professional or sp Living learning community: Residential programs that allow students to interact with students who share common interests. In addition to living together, students may also pai Master's degree: An award that requires the successful completion of a program of study of generally one or two full-time equivalent academic years of work beyond the bachel-Minority affiliation (as admission factor): Special consideration in the admission process for members of designated racial/ethnic minority groups. *Minority student center: Center with programs, activities, and/or services intended to enhance the college experience of students of color.

Model United Nations: A simulation activity focusing on conflict resolution, globalization, and diplomacy. Assuming roles as foreign ambassadors and "delegates," students cor

Native Hawaiian or Other Pacific Islander: A person having origins in any of the original peoples of Hawaii, Guam, Samoa, or other Pacific Islands.

*New student orientation: Orientation addressing the academic, social, emotional, and intellectual issues involved in beginning college. May be a few hours or a few days in len Nonresident: A person who is not a citizen or national of the United States and who is in this country on a visa or temporary basis and does not have the right to remain indefinit *On-campus day care: Licensed day care for students' children (usually age 3 and up); usually for a fee.

Open admission: Admission policy under which virtually all secondary school graduates or students with GED equivalency diplomas are admitted without regard to academic re **Other expenses (costs):** Include average costs for clothing, laundry, entertainment, medical (if not a required fee), and furnishings.

Out-of-state tuition: The tuition charged by institutions to those students who do not meet the institution's or state's residency requirements.

Outside a dual enrollment program: High school students who simply enroll in credit courses through your institution and are treated as regularly enrolled college students. Part-time student (undergraduate): A student enrolled for fewer than 12 credits per semester or quarter, or fewer than 24 clock hours a week each term.

Permanent Resident or other eligible non-citizen: A person who is not a citizen or national of the United States and who has been admitted as a legal immigrant for the purpos *Personal counseling: One-on-one or group counseling with trained professionals for students who want to explore personal, educational, or vocational issues.

Post-baccalaureate certificate: An award that requires completion of an organized program of study requiring 18 credit hours beyond the bachelor's; designed for persons who **Post-master's certificate:** An award that requires completion of an organized program of study of 24 credit hours beyond the master's degree but does not meet the requirement **Postsecondary award, certificate, or diploma:** Includes the following three IPEDS definitions for postsecondary awards, certificates, and diplomas of varying durations and cre

Less Than 1 Academic Year : Requires completion of an organized program of study at the postsecondary level (below the baccalaureate degree) in less than 1 academic year (2

At Least 1 But Less Than 2 Academic Years: Requires completion of an organized program of study at the postsecondary level (below the baccalaureate degree) in at least 1 bu

At Least 2 But Less Than 4 Academic Years: Requires completion of an organized program of study at the postsecondary level (below the baccalaureate degree) in at least 2 bu

Private institution: An educational institution controlled by a private individual(s) or by a nongovernmental agency, usually supported primarily by other than public funds, and Private for-profit institution: A private institution in which the individual(s) or agency in control receives compensation, other than wages, rent, or other expenses for the assun Private nonprofit institution: A private institution in which the individual(s) or agency in control receives no compensation, other than wages, rent, or other expenses for the as Proprietary institution: See Private for-profit institution.

Public institution: An educational institution whose programs and activities are operated by publicly elected or appointed school officials, and which is supported primarily by p Quarter calendar system: A calendar system in which the academic year consists of three sessions called quarters of about 12 weeks each. The range may be from 10 to 15 wee Race/ethnicity: Category used to describe groups to which individuals belong, identify with, or belong in the eyes of the community. The categories do not denote scientific defin Race/ethnicity unknown: Category used to classify students or employees whose race/ethnicity is not known and whom institutions are unable to place in one of the specified ra Recognized Postsecondary Credential: Includes both Title IV eligible degrees, certificates, and other recognized postsecondary credentials. Any credential that is received afte: Religious affiliation/commitment (as admission factor): Special consideration given in the admission process for affiliation with a certain church or faith/religion, commitmen *Religious counseling: One-on-one or group counseling with trained professionals for students who want to explore religious problems or issues.

Required fees: Fixed sum charged to students for items not covered by tuition and required of such a large proportion of all students that the student who does NOT pay is the ex Secondary school record (as admission factor): Information maintained by the secondary school that may include such things as the student's high school transcript, class rank Semester calendar system: A calendar system that consists of two semesters during the academic year with about 16 weeks for each semester of instruction. There may be an ac Student-designed major: A program of study based on individual interests, designed with the assistance of an adviser.

Study abroad: Any arrangement by which a student completes part of the college program studying in another country. Can be at a campus abroad or through a cooperative agre *Summer session: A summer session is shorter than a regular semester and not considered part of the academic year. It is not the third term of an institution operating on a trime Talent/ability (as admission factor): Special consideration given to students with demonstrated talent/abilities in areas of interest to the institution (e.g., sports, the arts, languag Teacher certification program: Program designed to prepare students to meet the requirements for certification as teachers in elementary, middle/junior high, and secondary se Transfer applicant: An individual who has fulfilled the institution's requirements to be considered for admission (including payment or waiving of the application fee, if any) an

Transfer student: A student entering the institution for the first time but known to have previously attended a postsecondary institution at the same level (e.g., undergraduate). T Transportation (costs): Assume two round trips to student's hometown per year for students in institutional housing or daily travel to and from your institution for commuter stu Trimester calendar system: An academic year consisting of 3 terms of about 15 weeks each.

Tuition: Amount of money charged to students for instructional services. Tuition may be charged per term, per course, or per credit.

*Tutoring: May range from one-on-one tutoring in specific subjects to tutoring in an area such as math, reading, or writing. Most tutors are college students; at some colleges, th

Unit: a standard of measurement representing hours of academic instruction (e.g., semester credit, quarter credit, clock hour). Undergraduate: A student enrolled in a four- or five-year bachelor's degree program, an associate degree program, or a vocational or technical program below the baccalaureate

Common Data Set 2023-2024

Unduplicated Count of High School Students Enrolled for Credit: Include all high school students enrolled in college courses for credit within or outside of a dual enrollment Undergraduate Research: Opportunities offered to undergraduate students to make original contributions in an academic discipline via the exploration of a specific research top *Veteran's counseling: Helps veterans and their dependents obtain benefits for their selected program and provides certifications to the Veteran's Administration. May also pro *Visually impaired: Any person whose sight loss is not correctable and is sufficiently severe as to adversely affect educational performance.

Volunteer work (as admission factor): Special consideration given to students for activity done on a volunteer basis (e.g., tutoring, hospital care, working with the elderly or dis Wait list: List of students who meet the admission requirements but will only be offered a place in the class if space becomes available.

Weekend college: A program that allows students to take a complete course of study and attend classes only on weekends.

White: A person having origins in any of the original peoples of Europe, the Middle East, or North Africa.

Within a dual enrollment program: Program within an organized system with special guidelines that allows high school students to take college-level courses. The guidelines r *Women's center: Center with programs, academic activities, and/or services intended to promote an understanding of the evolving roles of women.

Work experience (as admission factor): Special consideration given to students who have been employed prior to application, whether for relevance to major, demonstration of

Financial Aid Definitions

External scholarships and grants: Scholarships and grants received from outside (private) sources that students bring with them (e.g., Kiwanis, National Merit scholarships). T

Financial aid applicant: Any applicant who submits any one of the institutionally required financial aid applications/forms, such as the FAFSA.

Indebtedness: Aggregate dollar amount borrowed through any loan program (federal, state, subsidized, unsubsidized, private, etc.; excluding parent loans) while the student was

Institutional scholarships and grants: Endowed scholarships, annual gifts and tuition funded grants for which the institution determines the recipient.

Financial need: As determined by your institution using the federal methodology and/or your institution's own standards.

Need-based aid: College-funded or college-administered award from institutional, state, federal, or other sources for which a student must have financial need to qualify. This in

Need-based scholarship or grant aid: Scholarships and grants from institutional, state, federal, or other sources for which a student must have financial need to qualify.

Need-based self-help aid: Loans and jobs from institutional, state, federal, or other sources for which a student must demonstrate financial need to qualify.

Non-need-based scholarship or grant aid: Scholarships and grants, gifts, or merit-based aid from institutional, state, federal, or other sources (including unrestricted funds or g

Note: Suggested order of precedence for counting non-need money as need-based:

- 1. Non-need institutional grants
- 2. Non-need tuition waivers
- 3. Non-need athletic awards
- 4. Non-need federal grants
- 5. Non-need state grants
- 6. Non-need outside grants
- 7. Non-need student loans
- 8. Non-need parent loans
- 9. Non-need work

Non-need-based self-help aid: Loans and jobs from institutional, state, or other sources for which a student need not demonstrate financial need to qualify.

Work study and employment: Federal and state work study aid, and any employment packaged by your institution in financial aid awards